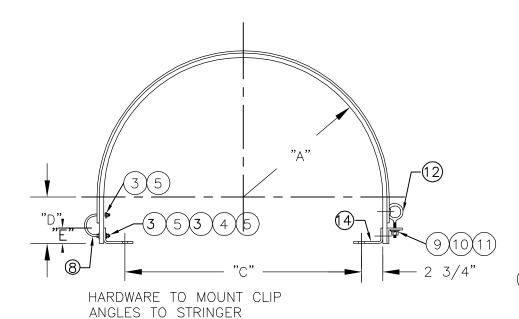
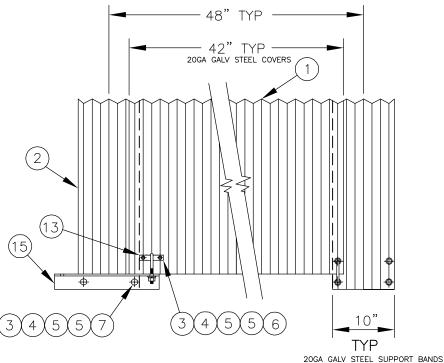
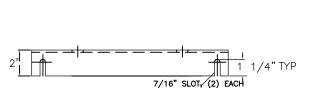
CHCO- SERIES CORRUGATED QUICK OPENING COVERS

(All Dimensions are standard. Other options are available upon request) MATERIAL: STANDARD COVERS AND BANDS ARE GALVANIZED STEEL. ALUMINUM, STAINLESS STEEL AND PAINTED ARE AVAILABLE.

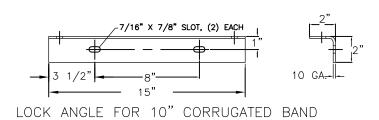
CORRUGATIONS 1/2" X 2.67"







FRONT VIEW



SPECIFICATIONS

PROVIDED BY OTHERS.

ASSEMBLY NO.	BELT WIDTH	"A"	"C"	**"D"	"E"
CHCO18GA40	18"	16 1/4"	27"	6"	"D" - 2 1/2"
CHCO20GA40	20"	17 1/4"	29"	6"	"D" - 2 1/2"
CHCO24GA40	24"	19 1/4"	33"	6"	"D" - 2 1/2"
CHCO30GA40	30"	22 1/4"	39"	6"	"D" - 2 1/2"
CHCO36GA40	36	25 1/4"	45"	6"	"D" - 2 1/2"
CHCO42GA40	42"	28 1/4"	51"	6"	"D" - 2 1/2"
CHCO48GA40	48"	31 1/4"	57"	6"	"D" - 2 1/2"
CHCO54GA40	54"	34 1/4"	63"	6"	"D" - 2 1/2"
CHCO60GA40	60"	37 1/4"	69"	6"	"D" - 2 1/2"
CHCO72GA40	72"	43 1/4"	81"	6"	"D" - 2 1/2"
CHCO84GA40	84"	49 1/4"	93"	6"	"D" - 2 1/2"

** 6" is std tangent, other available upon request.

INSTALLATION PROCEDURE

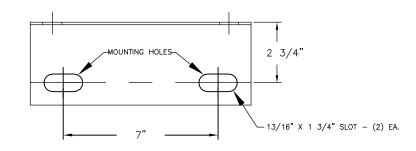
REAR VIEW

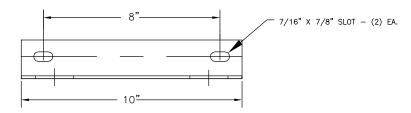
- Bolt clip angles [14] to conveyor with 5/8" fasteners, which are normally not provided by RPS Engineering.
 Fasten support band [2] and locking angle [15] to opening side of cover with 5/16" hardware [3, 4, 5, 7].
 Attach flat latch plates [13] and eyebolts [12] to cover [1]
- with 5/16" hardware [3-6].
- 4. Position cover over support bands, and connect cover to back side of bands with 5/16" U-bolts [8].
- 5. Secure front side of cover with 3/8" eyebolts.
- 6. Be sure bands are perpendicular to conveyor support and that cover fits in the corrugations. Tighten all fasteners.

This print or drawing is the property of R.P.S. Engineering, Inc. to contracts or proposals of this company. Nothing disclosed herein

PARTS LIST PER ASSEMBLY							
ITEM	PART NUMBER	R DESCRIPTION		TY	TOTAL		
1	CHCO_GC42	Cover,quick-opening, corr,galv stl	P/C	_	_		
2	CHCO_GB10	Support band, corr, galv g-90	-	P/B	1		
3	516HN-ZN	Nut, hex, 5/16-18, zinc plt	10	2	_		
4	516LW-ZN	Lock washer, 5/16", zinc plt	6	2	ı		
5	516FW-ZN	Washer, flat, 5/16", zinc	14	4	ı		
6	516-1HB-ZN	Bolt, hex head, 5/16"-18 x 1"	4	0	_		
7	516-112HB-ZN	Bolt,hex head,5/16"-18 x1 1/2"	0	2	ı		
8	516-214UB-ZN U-bolt, 5/16 x 18, 2 1/4" zinc		2	0	ı		
9	38HN-ZN	Nut, hex, $3/8-16$, zinc plated	2	0	ı		
10	38LW-ZN	Lock washer 3/8" zinc plated	2	0	1		
11	38FW-ZN	Flat washer, 3/8" zinc plated	2	0	-		
12	38-5EB-ZN	Eyebolt, 3/8"-16" x 5" zinc	2	0	-		
13	FLP-ZN	Latch plat,flat,5/8"x3 9/16" zinc	2	0	-		
14	CA7-G	Clip angle,7"mtg hole, 8" upright	0	2	_		
15	LA-G	Locking angle,15"long	0	1	_		

Note: All standard hardware is grade 2, zinc plated. Hot dipped galvanized, stainless steel or painted available upon request.





CLIP ANGLE FOR CORRUGATED BAND - SECTION "A-A"



Jamieson Equipment Company 5314 Palmero Court | Buford, GA 30518 800.875.0280 | sales@jamiesonequipment.com www.jamiesonequipment.com

03/11